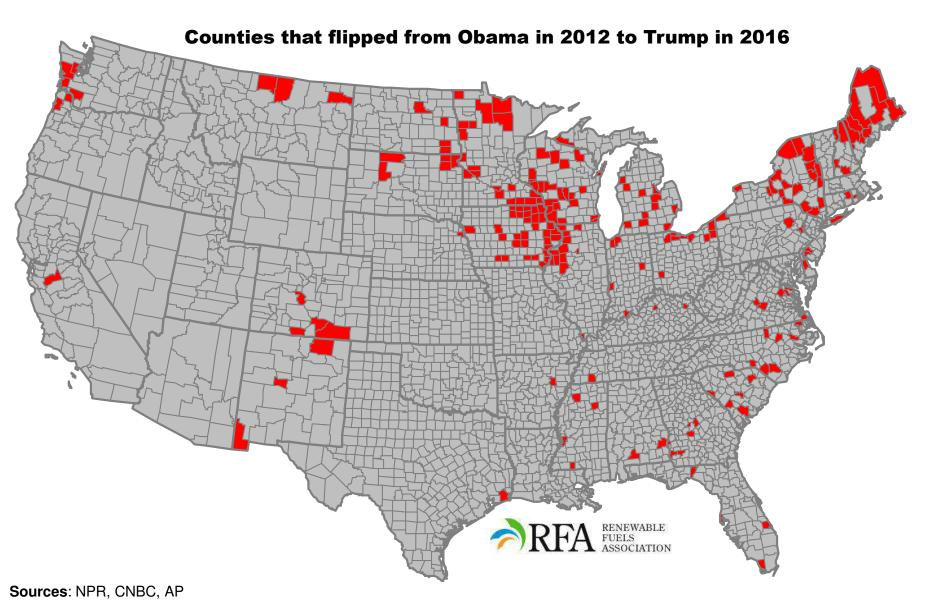
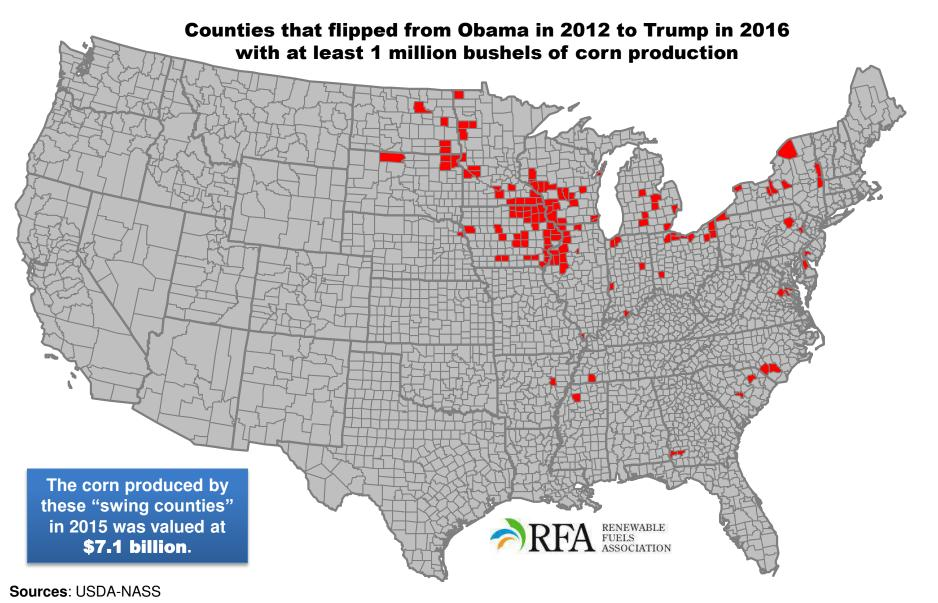
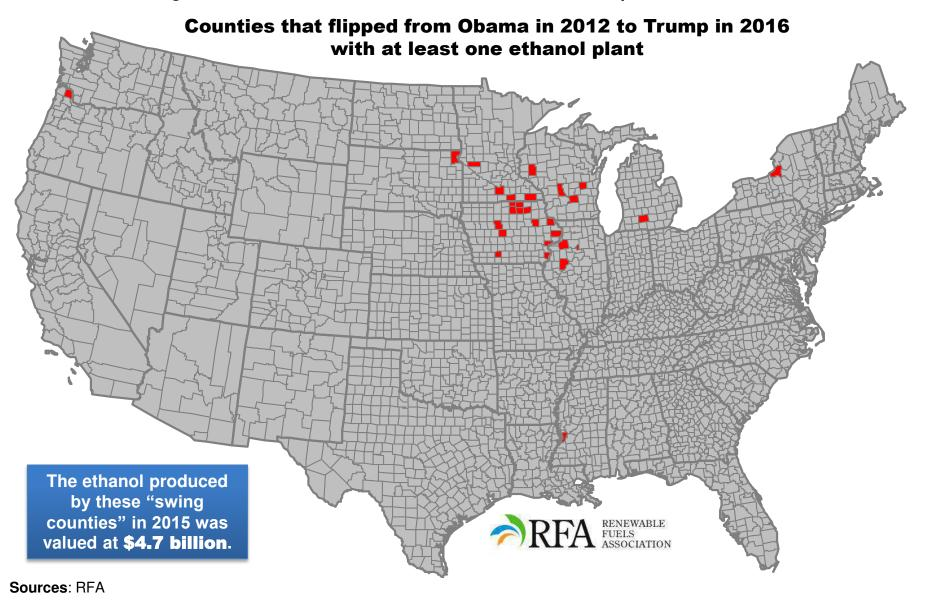
These 218 counties voted for President Obama in 2012, but "flipped" and voted for President-Elect Trump in 2016. The counties were pivotal in helping Trump secure electoral votes from lowa, Wisconsin, Michigan, Ohio, and Pennsylvania—all states that voted for Obama in 2012.



Corn farming is a major driver of employment and economic activity in many of the counties that flipped to Trump in 2016. Each of the 133 "swing counties" shown below produce at least 1 million bushels of corn yearly. Together, these counties produced 1.96 billion bushels of corn in 2015, nearly 15% of the nation's crop.

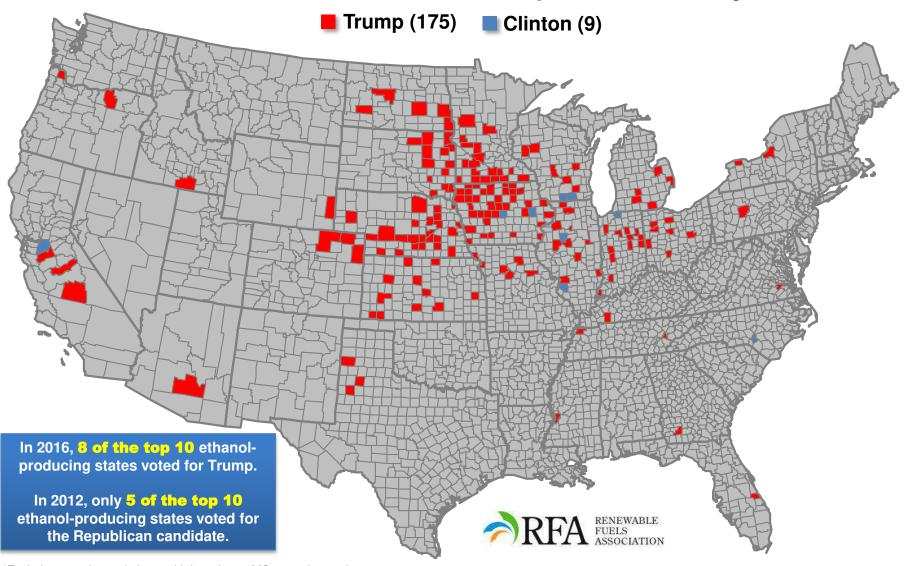


Corn ethanol production is also critical to the economies of many of the counties that flipped to Trump in 2016. Overall, 33 ethanol plants are located in 29 counties that swung to Trump. Each of these plants supports approximately 1,300 direct and indirect jobs. In 2015, the 33 facilities in these "swing counties" made 2.9 billion gallons of ethanol, or almost 20% of total U.S. ethanol production.



Across the country, 184 counties are home to 205 ethanol plants.* Of the counties with ethanol plants, 175 (or 95%) voted for Trump. These 175 counties were responsible for 93% of total ethanol production in 2015.

Counties with at least one ethanol plant*: How did they vote?



*Excludes counties and plants with less than 8 MG annual capacity

Source: RFA

The "Corn Belt"

